




200)9 c	lrilli	ing –	· resi	ults	
Drillhole	From (m)	To (m)	Interval	Antimony (Sb %)	Tungsten (W %)	
09WRD01	150.0	161.5	11.5m	2.32	-	
(incl.)	156.5	160.9	4.4m	5.00	-	
09WDD 02	123.0	134.0	11.0m	1.03	0.02	
09WDD03	99.0	119.0	20.0m	2.65	2	
(incl.)	100.75	104.6	3.85m	10.13		
	114.0	118.0	4.0m	1.07	0.30	
09WRD 04	83.0	93.0	10.0m	3.48	0.06	
(incl.)	89.0	91.5	2.5m	7.24	<u> </u>	
	99.3	104.4	5.1m	2.79	0.03	
(incl.)	99.3	100.2	0.9m	12.70		
09WRD 05	169.0	174.8	5.8m	1.01		
	177.4	194.0	16.6m	0.88	0.25	
09WRD 07	170.1	170.4	0.3m	23.70	-	
	229.9	234.3	4.4m	3.19	-	
(incl)	231.2	233.3	2.1m	6.23		
09WRD 10	162.6	169.4	6.8m	2.57	8	

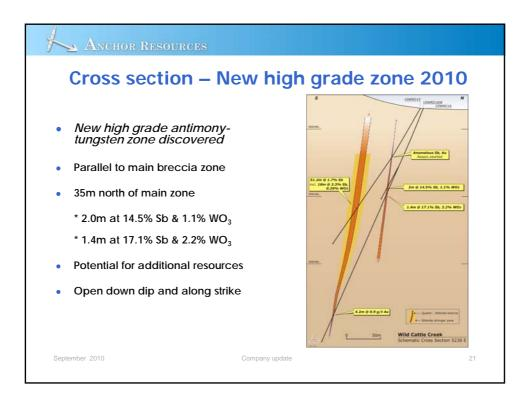


			<u>rce (Nov 2009)</u>
Cutoff Grade (% Sb)	Tonnes (t)	Sb grade (%)	Contained Sb (t)
0.5	880,000	2.0	17,500
1.0	718,000	2.3	16,300
1.5	546,000	2.6	14,100
 *Refer ASX announceme 3D model and resour Insufficient data to m Mineralisation open o Current Sb price US\$² 	ce only incorpor odel peripheral 3 down plunge	ated breccia co	ore zone

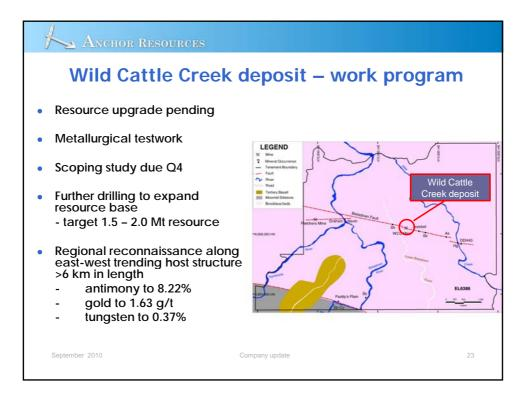


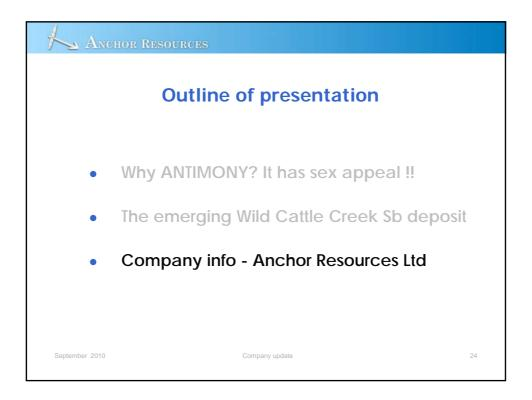
20	010	dri	IIIn	g –	resu	lts								
Drillhole	From (m)	To (m)	Interval	Antimony	Tungsten	Gold								
				(Sb %)	(W0 ₃ %)	(Au g/t)								
10WDD11	39.5	58.2	18.7m	4.46	0.10	0.10								
(incl.)	44.6	48.5	3.9m	3.88	0.24									
	51.4	56.6	5.2m	9.83	-	0.21								
10WDD12	36.3	50.4	14.1m	2.31	-	0.22								
(incl.)	44.2	48.9	4.7m	4.73	-	0.52								
10WDD14	202.4	203.4	1.0m	8.22	-	0.19								
10WRD15	154.8	206.0	51.2m	1.69	-									
(incl.)	174.6	192.6	18.0m	3.27	/ ·	0.29								
(incl.)	182.5	188.0	5.5m	4.80		0.44								
and	189.6	197.3	7.7m		0.61									
10WRD16	134.3	135.7	1.4m	17.07	2.23	•								
10WRD16W	133.5	135.5	2.0m	14.45	1.06	7 ·								
10WRD17	106	114	8.0m	2.75	-									
(incl.)	111	114	3.0m	6.14	-	0.60								
10WRD19	169.3	171.85	2.6m	1.61	-	1.28								
10WRD20	216.3	219.4	3.1m	1.15		0.31								
*** 20	10 reso	burce	upgra	ade pe	nding		*** 2010 resource upgrade pending							













Anchor Resources						
Comp						
ASX code:	AF	IR				
Listed on ASX:	Ju	ly 2007				
		.3 million .3 million				
Top 20 shareholders Directors/Vendors	55 33					
Market Cap (16 September 2	2010) \$6	million				
Cash at bank (30 June 2010)	\$0	.6 million				
Comment:	Tightly held share stru	icture				
September 2010	Company update	26				

